# coral® FR

# coral® classic FR

First impressions are crucial, which is why effective entrance flooring that stops dirt and moisture being tracked into carriages and saloon areas is fundamental to modern train design.

By removing wet and dry soiling from the soles of shoes and wheel treads, an effective entrance system reduces premature wear and tear to interior floor coverings, minimises cleaning and maintenance costs and protects passengers by reducing slip hazards.







4759 | old rose




# coral® FR


# coral® duo FR


First impressions are crucial, which is why effective entrance flooring that stops dirt and moisture being tracked into carriages and saloon areas is fundamental to modern train design.

By removing wet and dry soiling from the soles of shoes and wheel treads, an effective entrance system reduces premature wear and tear to interior floor coverings, minimises cleaning and maintenance costs and protects passengers by reducing slip hazards.











9723 | african red



9725 | cafe bahia







9710 | luna pearl

9724 | cafe supreme

# coral® FR

## coral® brush FR

First impressions are crucial, which is why effective entrance flooring that stops dirt and moisture being tracked into carriages and saloon areas is fundamental to modern train design.

By removing wet and dry soiling from the soles of shoes and wheel treads, an effective entrance system reduces premature wear and tear to interior floor coverings, minimises cleaning and maintenance costs and protects passengers by reducing slip hazards.





